

CREDIT OPINION

22 November 2021

Update



Rate this Research

RATINGS

IKB Deutsche Industriebank AG

Domicile	Duesseldorf-Ger, Germany
Long Term CRR	A3
Туре	LT Counterparty Risk Rating - Fgn Curr
Outlook	Not Assigned
Long Term Debt	Withdrawn
Туре	Senior Unsecured - Fgn Curr
Outlook	Not Assigned
Long Term Deposit	Baa1
Туре	LT Bank Deposits - Fgn Curr
Outlook	Stable

Please see the <u>ratings section</u> at the end of this report for more information. The ratings and outlook shown reflect information as of the publication date.

Contacts

Alexander Hendricks, +49.69.70730.779
CFA

Associate Managing Director alexander.hendricks@moodys.com

CLIENT SERVICES

Americas	1-212-553-1653
Asia Pacific	852-3551-3077
Japan	81-3-5408-4100
FMFA	44-20-7772-5454

IKB Deutsche Industriebank AG

Update to credit analysis

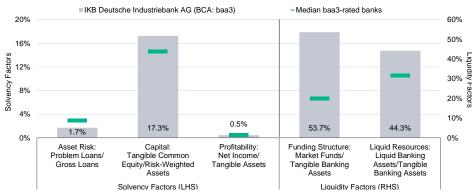
Summary

We assign Baa1(stable)/P-2 issuer and deposit ratings to <u>IKB Deutsche Industriebank AG</u> (IKB), alongside a baa3 Baseline Credit Assessment (BCA) and Adjusted BCA, A3/P-2 Counterparty Risk Ratings (CRRs) and A3(cr)/P-2(cr) Counterparty Risk (CR) Assessment.

IKB's Baa1 deposit and issuer ratings reflect the bank's baa3 Baseline Credit Assessment (BCA) and the application of our Advanced Loss Given Failure (LGF) analysis to its liabilities, which results in a very low loss given failure and two notches of rating uplift. IKB's ratings do not benefit from government support uplift because of its small size in the context of the German banking sector.

IKB baa3 BCA reflects the bank's market position as a specialist lender in the German medium-sized and large company (or larger Mittelstand) market, its good asset quality and its recently improved, sound capitalization. It further reflects the fact that the bank's strong focus on those customers results in a quasi-monoline business model because of its strong reliance on corporate lending for its revenue. IKB's profitability has recovered from a period of low and volatile returns during which the bank refocused its business model and accomplished significant cost cutting while simultaneously extensively de-risking its balance sheet. Despite a high reported market funding dependence, the underlying funding risks are much lower because of a strong reliance on development bank funding.

Exhibit 1
Rating Scorecard - Key financial ratios
IKB Deutsche Industriebank AG



Sources: Company reports and Moody's Investors Service

Credit strengths

- » Sound and improved capitalisation and profitability
- » Limited reliance on confidence-sensitive market funding because of the use of development bank programmes as a key funding source after deposits
- » Good asset risk profile following balance sheet de-risking

Credit challenges

- » Monoline business model with a focus on larger Mittelstand lending in Germany
- » Freely available liquidity buffers are adequate only because of high asset encumbrance
- » Increasing importance of sustainable finance, which could attract new competition into IKB's core competence

Outlook

The stable rating outlook reflects our expectation that IKB's core fundamentals will remain resilient despite ongoing coronavirus pandemic-related difficulties and our forward-looking analysis of the bank's liability structure.

Factors that could lead to an upgrade

- » An upgrade of IKB's ratings could be prompted by a higher BCA or by increasing rating uplift from our Advanced LGF analysis for deposit and issuer ratings as a result of a higher volumes of instruments designed to absorb losses in issuance.
- » An upgrade of IKB's baa3 BCA could be prompted by a significant increase in capitalization, beyond the bank's current targets and significantly increased profitability. Alternatively, IKB's BCA could be upgraded if the bank substantially diversifies its business and customer lines without taking undue strategic and operational risks as a result of such a shift.

Factors that could lead to a downgrade

- » A downgrade of IKB's issuer and deposit ratings could be prompted by a BCA downgrade or a weaker result from our Advanced LGF analysis as a result of a decline beyond our expectations in instruments designed to absorb losses in case of failure.
- » IKB's BCA could be downgraded in case of a combined deterioration in solvency metrics, with risk-weighted capitalisation declining significantly from improved levels, the bank's underlying profitability plummeting on a sustained basis and a marked increase in asset risk

This publication does not announce a credit rating action. For any credit ratings referenced in this publication, please see the ratings tab on the issuer/entity page on www.moodys.com for the most updated credit rating action information and rating history.

Key indicators

Exhibit 2
IKB Deutsche Industriebank AG (Consolidated Financials) [1]

	06-21 ²	12-20 ²	03-20 ²	03-19 ²	03-18 ²	CAGR/Avg. ³
Total Assets (EUR Billion)	16.1	16.9	16.6	16.1	17.2	(1.9)4
Total Assets (USD Billion)	19.1	20.7	18.2	18.1	21.2	(2.9)4
Tangible Common Equity (EUR Billion)	1.5	1.4	1.4	1.4	1.4	2.6 ⁴
Tangible Common Equity (USD Billion)	1.8	1.8	1.5	1.5	1.7	1.5 ⁴
Problem Loans / Gross Loans (%)	1.7	1.4	1.4	1.5	0.9	1.4 ⁵
Tangible Common Equity / Risk Weighted Assets (%)	17.3	16.2	12.0	12.1	11.6	13.8 ⁶
Problem Loans / (Tangible Common Equity + Loan Loss Reserve) (%)	9.6	7.6	8.7	9.5	5.8	8.3 ⁵
Net Interest Margin (%)	1.1	0.7	1.2	1.2	1.2	1.1 ⁵
PPI / Average RWA (%)	1.1	1.1	1.1	0.8	0.6	0.9 ⁶
Net Income / Tangible Assets (%)	0.6	0.5	0.5	0.3	-0.2	0.35
Cost / Income Ratio (%)	82.6	81.1	91.2	90.4	88.0	86.6 ⁵
Market Funds / Tangible Banking Assets (%)	57.1	53.7	51.7	48.3	47.3	51.6 ⁵
Liquid Banking Assets / Tangible Banking Assets (%)	38.8	44.3	37.5	31.4	36.7	37.8 ⁵
Gross Loans / Due to Customers (%)	211.3	167.3	176.4	174.2	153.4	176.5 ⁵

^[1] All figures and ratios are adjusted using Moody's standard adjustments. [2] Basel III - fully loaded or transitional phase-in; LOCAL GAAP. [3] May include rounding differences because of the scale of reported amounts. [4] Compound annual growth rate (%) based on the periods for the latest accounting regime. [5] Simple average of periods for the latest accounting regime. [6] Simple average of Basel III periods.

Sources: Moody's Investors Service and company filings

Profile

Headquartered in Düsseldorf, Germany, IKB Deutsche Industriebank AG (IKB) is a commercial bank that specialises in lending to medium-sized and large corporates and is active in the German market. It provides a host of financial services to German corporate clients, ranging from business loans to development bank loans (its niche), notably from <u>Kreditanstalt für Wiederaufbau</u> (KfW, Aaa stable¹).

Started as a real estate financing entity in 1924, the bank developed into its current role as a corporate lender from the 1970s. IKB was weakened by the financial crisis in 2008-09 and was subsequently bailed out by a consortium consisting of KfW and several other banks. IKB is fully owned by the private equity firm Lone Star Funds. Over this period, the bank's balance sheet has been extensively derisked and its business has refocused on corporate lending.

The bank operates several segments, with a focus on corporate customers, and advisory services plus select primarily deposit-focused services for retail customers. It currently operates from six branches in Berlin, Düsseldorf, Frankfurt, Hamburg, Munich and Stuttgart.

Weighted Macro Profile of Strong+

IKB's activities are mostly based in the German market, and its remaining exposures are within Europe and North America. The assigned Macro Profile is Strong+, in line with the Strong+ Macro Profile of Germany.

Recent developments

In February, IKB increased the size of its management board to four members from two² thereby reducing potential governance risks, given the previously very small executive board. Further, the bank changed its reporting cycle to the calendar year, with the 2020 results based only on the period from March to December 2020. Previously, the bank's fiscal year ended in the first quarter of every year.

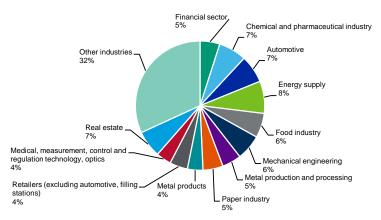
Detailed credit considerations

Asset risk is solid, although sector concentration in Mittelstand implies increased exposure to the economic cycle

We assign a baa2 Asset Risk score to IKB, four notches below the a1 initial score. The assigned score reflects the bank's concentration in Mittestand lending, particularly in Germany; market risks related to its securities portfolio, with significant derivatives exposures that add to earnings volatility; and our expectation of a rise in nonperforming loans (NPLs), although from a low level.

IKB's asset risk is driven by its focus on corporate Mittelstand lending in Germany, with the assigned Asset Risk score reflecting our view on the underlying credit of the sector, and the diversification of IKB's lending book within the Mittelstand sector. We expect the Mittelstand sector to be severely weakened by the pandemic-related economic downswing because smaller companies are more exposed to the economic cycle. Therefore, NPLs within IKB's existing lending book should rise from currently low levels in 2021.

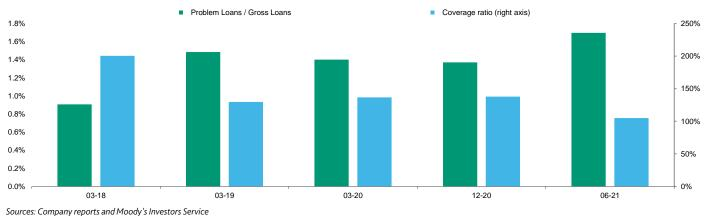
Exhibit 3
IKB's loan book by sector
As of half-year 2021 (June 2021)



Source: Company's half year report (June 2021) p.21

As of 30 June 2021, NPLs were a still-solid 1.7% of gross loans (according to our definition), slightly up from 1.4% as of December 2020. IKB's asset quality had improved over recent years, as reflected in a declining NPL ratio compared with its gross loans. The improvement was driven by the de-risking of IKB's balance sheet, with a shift from international to domestic lending and a renewed focus on Mittelstand lending.

Exhibit 4
IKB has reduced its NPL stock and kept it stable
NPL stock developments and coverage, 2017-H1 2021



The assigned score also reflects the bank's relatively high market risk, particularly related to its large derivatives portfolio, exposing the bank to highly volatile fair value developments, especially in a more adverse market environment.

Strong capitalisation structure with improved capital ratios

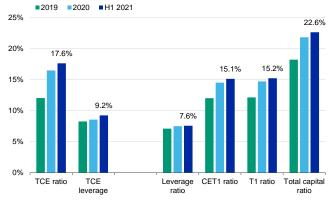
We assign an a Capital score to IKB, four notches below the aa2 initial score. The assigned score reflects the bank's overall solid capital levels after the cleanup of its capital structure during the business year ending in March 2020 and our expectation that the capital ratios will stabilise at around 13%-14%. While regulatory approvals for the use of internal ratings-based models has lead to capital

relief, we expect future dividend payments to offset some of the recent improvements. The assigned score takes into account the bank's strong leverage ratio with a tangible common equity (TCE) leverage ratio of 9.2% and a regulatory leverage ratio of at 7.6% as of 30 June 2021.

IKB's capitalisation levels have improved in recent years, with TCE increasing to 17.6% as of June 2021 from levels of around 12% in March 2020 and 2019, with the imposed restrictions on dividend payouts a key driver. The Common Equity Tier 1 (CET1) capital ratio improved to 15.1% as of June 2021, while the total capital ratio improved to 22.6%, providing a substantial buffer compared with regulatory requirements. In contrast to TCE, the CET1 ratio includes deductions for the expected payouts of accumulated profit, explaining the 250-basis-point (bp) gap between the two ratios.

The positive trend in capitalisation was established despite measures to streamline the bank's capital structure, providing the bank with a less-expensive capital base in the future. These measures included the cancellation or buyback of hybrid capital, such as the silent participations as of March 2020 and the capital reduction at IKB to offset balance sheet losses in February 2020. With these steps, the bank complemented the efforts of previous years, such as the purchase of debt warrants in the fiscal year ending in March 2019, as well as the issuance of subordinated debt in January 2018.

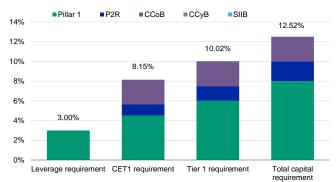
Exhibit 5
IKB's adequate capitalisation improved in H1 2021



TCE = Tangible common equity (our calculation). CET1 = Common Equity Tier 1 capital. T1 = Tier 1 capital.

Sources: Company reports and Moody's Investors Service

Exhibit 6 IKB's H1 2021 capital ratios exceed regulatory minima



CCoB = Capital conservation buffer; CCyB = Countercyclical capital buffer; SIIB = Systemically important institutions buffer.

Source: Company reports

The implementation of internal ratings-based models has led to a reduction in the current high density of risk-weighted assets (RWA). As of 30 June 2021, the bank's RWA compared with total assets was 53%, still high compared with those of its peers, but down from an extraordinary 69% as of March 2020. The implementation should also provide some buffer against the expected recognition of and decline in outstanding Tier 2 instruments and potential strain from downward rating shifts in its lending book as a result of the economic crisis. Upcoming regulatory changes to capital regulation, such as the implementation of the output floor, are not likely to strain IKB's capital ratios.

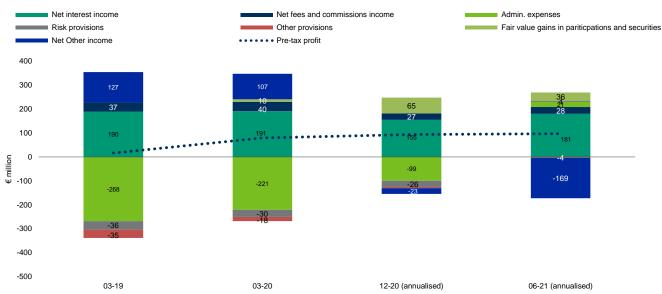
Tight cost controls helped improve profitability

We assign a ba1 Profitability score to IKB, in line with the initial score, reflecting the bank's net income as of its tangible banking assets of 0.5% on average for the last three fiscal years.

We expect the past volatility in profitability, which was the result of its de-risking and downsizing efforts, to have less of an impact, given the progress achieved. The improved cost structure, with annual personnel expenses down by almost 50% since 2017 and a less-expensive capital structure as of March 2020, provides the bank with the potential to earn higher returns in the next three years. Although the persistently low interest rate environment is another challenge, higher margins on the development bank-related lending will provide a buffer for the time being and the more benign risk environment will support profitability in 2021 and 2022.

Exhibit 7

IKB's profitability structure at a glance
Improving underlying profitability, although derivatives position increases volatility



IKB switched its reporting period to the calendar year in 2020, with the 2020 result based on April-December financials. Sources: Company reports and Moody's Investors Service

For the half-year period that ended June 2021, the bank reported a consolidated net profit of €47 million, slightly up from €42 million in the over the comparable six months of the previous fiscal year. Net interest income increased by 15% to €90 million from €78 million at the end of half-year period in 2020, while fee and commission income of €14 million remained broadly stable.

A consistent decline in administrative expenses, together with lower provisions were able to offset flat revenue. Personnel expenditure was €41 million, stable compared with the previous year (€40 million). Total administrative expenses were €73 million, up 7.4% from €68 million over the same period in 2020. There was a net release of loan loss provisions of €2 million compared with additions of €13 million in the previous year, while net other income also decreased, driven by derivative positions and pension obligations resulting in expenses.

The derivative-related income and expenditure are also key drivers for the bank's high cost-to-income ratio of 82.6% for June 2021, overstating the bank's underlying cost base, which are more in line with the bank's reported cost-to-income ratio of 59.9%.

Restructuring expenses of €14 million negatively contributed to the bank's earnings over this period. However, such extraordinary effects remain substantially below levels in the past because the bank has finalised the adjustments to its business model.

Limited dependence on market funding and strong recourse to secured funding

We assign IKB an a3 score for Funding Structure, nine notches above the b3 initial score, reflecting the bank's strong access to and usage of development bank funding, a source that we do not deem confidence sensitive, and our expectation of a decrease in reliance on market funding in the future.

IKB's liability structure consisted of \in 8.7 billion due to financial institutions, including \in 5.4 billion in funding provided by development banks. Deposits contributed another \in 4.4 billion, with a significant share of corporate deposits (including promissory notes), which we deem more confidence sensitive than retail deposits. However, the term structure of deposits and the KfW funding remains a balancing factor. Deposits and development bank funding is accomplished by \in 0.5 billion in senior unsecured liabilities and \in 0.8 billion in subordinated liabilities.

Exhibit 8
IKB's funding structure relies heavily on development bank funds



*Market funds ratio = Market funds/total banking assets. Source: Company reports and Moody's Investors Service

The bank also has recourse to €3.3 billion in secured European Central Bank (ECB) funding as another important funding source. While we do not deem this confidence sensitive, the bank's asset encumbrance is relatively high as a consequence.

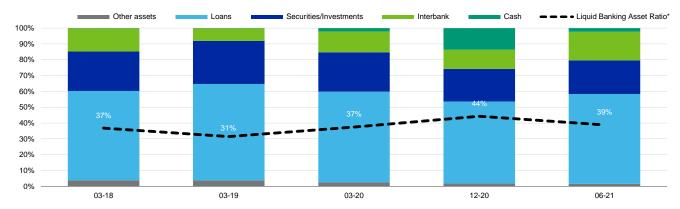
Liquidity is adequate with significant liquid resources encumbered, mirroring IKB's funding structure

We assign IKB a baa3 score for Liquidity, six notches below the aa3 initial score, reflecting the bank's sizeable asset encumbrance with adequate freely available liquidity.

While the bank's liquidity resources, as reflected in a liquidity ratio of 44% of tangible assets in June 2021, are high, the freely available liquidity is substantially lower, given high asset encumbrance because of its significant portion of secured funding via the ECB, with a significant portion of repo-eligible liquid assets pledged to the ECB.

Dues from financial institutions were €2.9 billion as of June 2021, while the largely central bank-eligible securities portfolio contributed €3.0 billion. Given the bank's limited market funding reliance, its liquidity is adequate, reflected in IKB's liquidity coverage ratio of 205% by the end of June 2021. The Moody's-adjusted loan-to-deposit ratio of 208% is overstating the potential refinancing risks because a significant portion of IKB's loan portfolio is funded via matched development bank loans, reflected in the reported loan-to-deposit ratio of 89% as of 30 June 2021.

Exhibit 9
IKB's liquid resources are pulled down by encumbrance



*Liquid banking asset ratio = Liquid banking assets/total banking assets. Sources: Company reports and Moody's Investors Service

Monoliner adjustment

The bank's strong focus on (larger) Mittelstand customers results in a limited business diversification and a quasi-monoline business model because of its strong reliance on corporate lending for its revenue and profit. While IKB's niche bank position provides differentiation from competition, for example, it has a strong market presence in dedicated development banks' loan programmes, it exposes the bank more strongly to the economic cycle than banks with a better balanced customer profile.

We consider Mittelstand lending particularly exposed to the effects of the pandemic-related downturn. IKB's high reliability on corporate-related earning streams exposes it to shocks that are likely to hurt its income statement, and potentially its capital base, in an adverse scenario.

Business diversification is an important gauge of a bank's sensitivity to stress in a single business line. It is related to earnings stability in the sense that earnings diversification across distinct and relatively uncorrelated lines of business increases the reliability of a bank's earnings stream and its potential to absorb shocks affecting a business line.

To reflect the risks stemming from IKB's Mittelstand-focused business model, we apply a one-notch negative qualitative adjustment for lack of business diversification, which leads to a baa3 BCA from the bank's baa2 Financial Profile.

ESG considerations

In line with our general view of the banking sector, IKB has low exposure to environmental risks³ (see our environmental risks heat map for further information).

For social risks⁴, we also place IKB in line with our general view of the banking sector, which indicates moderate exposure (see our <u>social risks heat map</u>).

Corporate governance is highly relevant for IKB, as it is to all banks. Corporate governance weaknesses can lead to a deterioration in a company's credit quality, while governance strengths can benefit its credit profile. Governance risks are largely internal rather than externally driven. Corporate governance remains a key credit consideration and requires ongoing monitoring.

Support and structural considerations

Affiliate support is low

There is a low probability that IKB's owners, Lone Star Funds, would support the bank in case of need, which does not result in any uplift for IKB's ratings. Support from its owners is reflected in their degree of involvement in IKB's strategy, management and operations, but we do not expect further capital injections, in case of need.

Government support considerations

Since the introduction of the Bank Recovery and Resolution Directive (BRRD), we have selectively assigned moderate expectations of government support in the event of need. Because of its small size relative to the German banking system and its limited degree of interconnectedness, we continue to assign a low government support probability assumption to IKB, which does not result in any rating uplift.

Loss Given Failure (LGF) analysis

IKB is subject to the BRRD, which we consider an operational resolution regime. Therefore, we apply our Advanced LGF analysis, where we consider the risks faced by the different debt and deposit classes across the liability structure should the bank enter resolution. In line with our standard assumptions, we assume a residual tangible common equity of 3%, as well as asset losses of 8% of tangible banking assets in a failure scenario. We also assume a 25% runoff of junior wholesale deposits and a 5% runoff of preferred deposits. Moreover, we assign a 25% probability to junior deposits being preferred to senior unsecured debt. We apply a standard assumption for European banks that 26% of deposits are junior.

For IKB's deposits and issuer ratings, our LGF analysis — based on forward-looking expectations with maturing junior senior and subordinated liabilities not being replaced — indicates a very low loss given failure, leading to two notches of rating uplift from its baa3 Adjusted BCA.

Counterparty Risk Ratings (CRRs)

IKB's CRRs are A3/P-2

The CRRs are three notches above IKB's baa3 Adjusted BCA, based on the very low loss given failure from the moderate volume of instruments that are subordinated to CRR liabilities. IKB's CRRs do not benefit from government support, in line with our support assumptions on deposits.

Counterparty Risk (CR) Assessment

IKB's CR Assessment is A3(cr)/P-2(cr)

IKB' CR Assessment is three notches above the baa3 Adjusted BCA, based on the buffer against default provided to the senior obligations represented by the CR Assessment by more subordinated instruments, primarily senior unsecured debt and junior deposits. Because the CR Assessment captures the probability of default on certain senior operational obligations, rather than expected loss, we focus purely on subordination and take no account of the volume of the instrument class.

Methodology and scorecard

Methodology

The principal methodology we used in rating IKB was the Banks Methodology, published in July 2021.

About Moody's Bank Scorecard

Our Bank Scorecard is designed to capture, express and explain in summary form our Rating Committee's judgement. When read in conjunction with our research, a fulsome presentation of our judgement is expressed. As a result, the output of our scorecard may significantly differ from that suggested by raw data alone (though it has been calibrated to avoid the frequent need for strong divergence). The scorecard output and the individual scores are discussed in rating committees and may be adjusted up or down to reflect conditions specific to each rated entity.

Rating methodology and scorecard factors

Exhibit 10

IKB Deutsche Industriebank AG

Macro Factors								
Weighted Macro Profile Strong +	100%							
Fastav	Historia	امنطنما	Funnatad	Assimus d Casus	V a duit a #1	V a d.		
Factor	Historic Ratio	Initial Score	Expected Trend	Assigned Score	Key driver #1	Key di	river #2	
Solvency								
Asset Risk								
Problem Loans / Gross Loans	1.7%	a1	\leftrightarrow	baa2	Sector concentration	Mark	et risk	
Capital								
Tangible Common Equity / Risk Weighted Assets	17.3%	aa2	\leftrightarrow	a3	Risk-weighted	Fxpect	ed trend	
(Basel III - fully loaded)			\leftrightarrow	4.5	capitalisation			
Profitability								
Net Income / Tangible Assets	0.5%	ba1	\leftrightarrow	ba1	Return on assets	Expect	ed trend	
Combined Solvency Score		a2	· · ·	baa2				
Liquidity		a۷		Daaz				
Funding Structure								
Market Funds / Tangible Banking Assets	53.7%	b3		a3	Extent of market	Evpoct	od trond	
	JJ.1 /0	03	\leftrightarrow	d <i>3</i>	funding reliance	Ехресі	ected trend	
Liquid Resources								
Liquid Banking Assets / Tangible Banking Assets	44.3%	aa3	\leftrightarrow	baa3	Asset encumbrance	Stock of l	iquid assets	
Combined Liquidity Score		ba1		baa1				
Financial Profile				baa2				
Qualitative Adjustments				Adjustment				
Business Diversification				-1				
Opacity and Complexity				0				
Corporate Behavior				0				
Total Qualitative Adjustments	-			-1				
Sovereign or Affiliate constraint				Aaa				
BCA Scorecard-indicated Outcome - Range				baa2 - ba1				
Assigned BCA				baa3				
Affiliate Support notching				0				
Adjusted BCA				baa3				
Balance Sheet in-scope % in-scope at-failure % a					% at-	failure		
		(EUR Million)			(EUR Million)			
Other liabilities			,007	62.2%	10,453	65	.0%	
Deposits			,373	27.2%	3,927	24.4%		
Preferred deposits			236	20.1%	3,074	19.1%		
Junior deposits			137	7.1%			5.3%	
Junior senior unsecured bank debt			163	2.9% 463		2.9%		
Dated subordinated bank debt			582	4.2% 682		4.2%		
Preference shares (bank)			75	0.5% 75			5%	
Equity			182	3.0% 482			0%	
Total Tangible Banking Assets			,082	100.0%			0.0%	
	waterfall		waterfall	Notching		Additiona		
Instrumer		Instrumer		De Jure De Fact		Notching		
				De juic De l'uct	Guidance notching		Assessme	
volume + ordination volume + ordination Guidance notching subordination vs.			,,,,,,,,,,,,,,,,,,,,,,,,,,,,,,,,,,,,,,,					
				Adjusted				
Counterparty Risk Rating 15.9%	15.9%	15.9%	15.9%	3 3	BCA 3	0	a3	
Counterparty Risk Assessment 15.9%	15.9%	15.9%	15.9%	3 3	3 3	0	a3 (cr)	
Deposits 15.9%	10.6%	15.9%	10.6%	3 3	3 2	0	baa1	
		10.6%						
Senior unsecured bank debt 15.9%	10.6%		10.6%	3 2	3 2	0	baa1	

Instrument Class	Loss Given Failure notching	Additional F notching	Preliminary Rating Assessment	Government Support notching	Local Currency Rating	Foreign Currency Rating
Counterparty Risk Rating	3	0	a3	0	A3	A3
Counterparty Risk Assessment	3	0	a3 (cr)	0	A3(cr)	
Deposits	2	0	baa1	0	Baa1	Baa1
Senior unsecured bank debt	2	0	baa1	0	Baa1	Baa1

[1] Where dashes are shown for a particular factor (or sub-factor), the score is based on non-public information.

Source: Moody's Investors Service

Ratings

Exhibit 11

Category	Moody's Rating
IKB DEUTSCHE INDUSTRIEBANK AG	
Outlook	Stable
Counterparty Risk Rating	A3/P-2
Bank Deposits	Baa1/P-2
Baseline Credit Assessment	baa3
Adjusted Baseline Credit Assessment	baa3
Counterparty Risk Assessment	A3(cr)/P-2(cr)
Issuer Rating	Baa1
ST Issuer Rating	P-2
Source: Moody's Investors Service	

Endnotes

- 1 The rating shown here is KfW's deposit rating/debt rating and outlook.
- 2 See Enlarged executive board will contain potential governance risk, a credit positive.
- 3 Environmental risks can be defined as environmental hazards encompassing the impacts of air pollution, soil/water pollution, water shortages, and natural and human-made hazards (physical risks). Additionally, regulatory or policy risks, like the impact of carbon regulation or other regulatory restrictions, including the related transition risks like policy, legal, technology and market shifts, which could impair the evaluation of assets, are an important factor. Certain banks could face a higher risk from concentrated lending to individual sectors or operations exposed to the aforementioned risks.
- 4 Social risk considerations represent a broad spectrum, including customer relations, human capital, demographic and societal trends, health and safety, and responsible production. The most relevant social risks for banks arise from the way they interact with their customers. Social risks are particularly high in the area of data security and customer privacy, which are partially offset by sizeable technology investments and banks' long track record of handling sensitive client data. Fines and reputational damage because of product mis-selling or other types of misconduct is a further social risk. Societal trends are also relevant in a number of areas, such as shifting customer preferences toward digital banking services increasing information technology costs, ageing population concerns in several countries affecting demand for financial services or socially driven policy agendas that may translate into regulations that affect banks' revenue bases.
- 5 Corporate governance is a well-established key driver for banks and related risks are typically included in our evaluation of the banks' financial profile. Further, factors such as specific corporate behaviour, key person risk, insider and related-party risk, strategy and management risk factors, and dividend policy may be captured in individual adjustments to the BCA.

© 2021 Moody's Corporation, Moody's Investors Service, Inc., Moody's Analytics, Inc. and/or their licensors and affiliates (collectively, "MOODY'S"). All rights reserved.

CREDIT RATINGS ISSUED BY MOODY'S CREDIT RATINGS AFFILIATES ARE THEIR CURRENT OPINIONS OF THE RELATIVE FUTURE CREDIT RISK OF ENTITIES, CREDIT COMMITMENTS, OR DEBT OR DEBT-LIKE SECURITIES, AND MATERIALS, PRODUCTS, SERVICES AND INFORMATION PUBLISHED BY MOODY'S (COLLECTIVELY, "PUBLICATIONS") MAY INCLUDE SUCH CURRENT OPINIONS. MOODY'S DEFINES CREDIT RISK AS THE RISK THAT AN ENTITY MAY NOT MEET ITS CONTRACTUAL FINANCIAL OBLIGATIONS AS THEY COME DUE AND ANY ESTIMATED FINANCIAL LOSS IN THE EVENT OF DEFAULT OR IMPAIRMENT. SEE APPLICABLE MOODY'S RATING SYMBOLS AND DEFINITIONS PUBLICATION FOR INFORMATION ON THE TYPES OF CONTRACTUAL FINANCIAL OBLIGATIONS ADDRESSED BY MOODY'S CREDIT RATINGS. CREDIT RATINGS, DO NOT ADDRESS ANY OTHER RISK, INCLUDING BUT NOT LIMITED TO: LIQUIDITY RISK, MARKET VALUE RISK, OR PRICE VOLATILITY. CREDIT RATINGS, NON-CREDIT ASSESSMENTS ("ASSESSMENTS"), AND OTHER OPINIONS INCLUDED IN MOODY'S PUBLICATIONS ARE NOT STATEMENTS OF CURRENT OR HISTORICAL FACT. MOODY'S PUBLICATIONS MAY ALSO INCLUDE QUANTITATIVE MODEL-BASED ESTIMATES OF CREDIT RISK AND RELATED OPINIONS OR COMMENTARY PUBLISHED BY MOODY'S ANALYTICS, INC. AND/OR ITS AFFILIATES. MOODY'S CREDIT RATINGS, ASSESSMENTS, OTHER OPINIONS AND PUBLICATIONS DO NOT CONSTITUTE OR PROVIDE INVESTMENT OR FINANCIAL ADVICE, AND MOODY'S CREDIT RATINGS, ASSESSMENTS, OTHER OPINIONS AND PUBLICATIONS ARE NOT AND DO NOT PROVIDE RECOMMENDATIONS TO PURCHASE, SELL, OR HOLD PARTICULAR SECURITIES. MOODY'S CREDIT RATINGS, ASSESSMENTS AND OTHER OPINIONS AND PUBLICATIONS WITH THE EXPECTATION AND UNDERSTANDING THAT EACH INVESTOR WILL, WITH DUE CARE, MAKE ITS OWN STUDY AND EVALUATION OF EACH SECURITY THAT IS UNDER CONSIDERATION FOR PURCHASE, HOLDING. OR SALE.

MOODY'S CREDIT RATINGS, ASSESSMENTS, OTHER OPINIONS, AND PUBLICATIONS ARE NOT INTENDED FOR USE BY RETAIL INVESTORS AND IT WOULD BE RECKLESS AND INAPPROPRIATE FOR RETAIL INVESTORS TO USE MOODY'S CREDIT RATINGS, ASSESSMENTS, OTHER OPINIONS OR PUBLICATIONS WHEN MAKING AN INVESTMENT DECISION. IF IN DOUBT YOU SHOULD CONTACT YOUR FINANCIAL OR OTHER PROFESSIONAL ADVISER.

ALL INFORMATION CONTAINED HEREIN IS PROTECTED BY LAW, INCLUDING BUT NOT LIMITED TO, COPYRIGHT LAW, AND NONE OF SUCH INFORMATION MAY BE COPIED OR OTHERWISE REPRODUCED, REPACKAGED, FURTHER TRANSMITTED, TRANSFERRED, DISSEMINATED, REDISTRIBUTED OR RESOLD, OR STORED FOR SUBSEQUENT USE FOR ANY SUCH PURPOSE, IN WHOLE OR IN PART, IN ANY FORM OR MANNER OR BY ANY MEANS WHATSOEVER, BY ANY PERSON WITHOUT MOODY'S PRIOR WRITTEN CONSENT.

MOODY'S CREDIT RATINGS, ASSESSMENTS, OTHER OPINIONS AND PUBLICATIONS ARE NOT INTENDED FOR USE BY ANY PERSON AS A BENCHMARK AS THAT TERM IS DEFINED FOR REGULATORY PURPOSES AND MUST NOT BE USED IN ANY WAY THAT COULD RESULT IN THEM BEING CONSIDERED A BENCHMARK.

All information contained herein is obtained by MOODY'S from sources believed by it to be accurate and reliable. Because of the possibility of human or mechanical error as well as other factors, however, all information contained herein is provided "AS IS" without warranty of any kind. MOODY'S adopts all necessary measures so that the information it uses in assigning a credit rating is of sufficient quality and from sources MOODY'S considers to be reliable including, when appropriate, independent third-party sources. However, MOODY'S is not an auditor and cannot in every instance independently verify or validate information received in the rating process or in preparing its Publications.

To the extent permitted by law, MOODY'S and its directors, officers, employees, agents, representatives, licensors and suppliers disclaim liability to any person or entity for any indirect, special, consequential, or incidental losses or damages whatsoever arising from or in connection with the information contained herein or the use of or inability to use any such information, even if MOODY'S or any of its directors, officers, employees, agents, representatives, licensors or suppliers is advised in advance of the possibility of such losses or damages, including but not limited to: (a) any loss of present or prospective profits or (b) any loss or damage arising where the relevant financial instrument is not the subject of a particular credit rating assigned by MOODY'S.

To the extent permitted by law, MOODY'S and its directors, officers, employees, agents, representatives, licensors and suppliers disclaim liability for any direct or compensatory losses or damages caused to any person or entity, including but not limited to by any negligence (but excluding fraud, willful misconduct or any other type of liability that, for the avoidance of doubt, by law cannot be excluded) on the part of, or any contingency within or beyond the control of, MOODY'S or any of its directors, officers, employees, agents, representatives, licensors or suppliers, arising from or in connection with the information contained herein or the use of or inability to use any such information.

NO WARRANTY, EXPRESS OR IMPLIED, AS TO THE ACCURACY, TIMELINESS, COMPLETENESS, MERCHANTABILITY OR FITNESS FOR ANY PARTICULAR PURPOSE OF ANY CREDIT RATING, ASSESSMENT, OTHER OPINION OR INFORMATION IS GIVEN OR MADE BY MOODY'S IN ANY FORM OR MANNER WHATSOEVER.

Moody's Investors Service, Inc., a wholly-owned credit rating agency subsidiary of Moody's Corporation ("MCO"), hereby discloses that most issuers of debt securities (including corporate and municipal bonds, debentures, notes and commercial paper) and preferred stock rated by Moody's Investors Service, Inc. have, prior to assignment of any credit rating, agreed to pay to Moody's Investors Service, Inc. for credit ratings opinions and services rendered by it fees ranging from \$1,000 to approximately \$5,000,000. MCO and Moody's Investors Service also maintain policies and procedures to address the independence of Moody's Investors Service credit ratings and credit rating processes. Information regarding certain affiliations that may exist between directors of MCO and rated entities, and between entities who hold credit ratings from Moody's Investors Service and have also publicly reported to the SEC an ownership interest in MCO of more than 5%, is posted annually at www.moodys.com under the heading "Investor Relations — Corporate Governance — Director and Shareholder Affiliation Policy."

Additional terms for Australia only. Any publication into Australia of this document is pursuant to the Australian Financial Services License of MOODY'S affiliate, Moody's Investors Service Pty Limited ABN 61 003 399 657AFSL 336969 and/or Moody's Analytics Australia Pty Ltd ABN 94 105 136 972 AFSL 383569 (as applicable). This document is intended to be provided only to "wholesale clients" within the meaning of section 761G of the Corporations Act 2001. By continuing to access this document from within Australia, you represent to MOODY'S that you are, or are accessing the document as a representative of, a "wholesale client" and that neither you nor the entity you represent will directly or indirectly disseminate this document or its contents to "retail clients" within the meaning of section 761G of the Corporations Act 2001. MOODY'S credit rating is an opinion as to the creditworthiness of a debt obligation of the issuer, not on the equity securities of the issuer or any form of security that is available to retail investors.

Additional terms for Japan only: Moody's Japan K.K. ("MJKK") is a wholly-owned credit rating agency subsidiary of Moody's Group Japan G.K., which is wholly-owned by Moody's Overseas Holdings Inc., a wholly-owned subsidiary of MCO. Moody's SF Japan K.K. ("MSFJ") is a wholly-owned credit rating agency subsidiary of MJKK. MSFJ is not a Nationally Recognized Statistical Rating Organization ("NRSRO"). Therefore, credit ratings assigned by MSFJ are Non-NRSRO Credit Ratings. Non-NRSRO Credit Ratings are assigned by an entity that is not a NRSRO and, consequently, the rated obligation will not qualify for certain types of treatment under U.S. laws. MJKK and MSFJ are credit rating agencies registered with the Japan Financial Services Agency and their registration numbers are FSA Commissioner (Ratings) No. 2 and 3 respectively.

MJKK or MSFJ (as applicable) hereby disclose that most issuers of debt securities (including corporate and municipal bonds, debentures, notes and commercial paper) and preferred stock rated by MJKK or MSFJ (as applicable) have, prior to assignment of any credit rating, agreed to pay to MJKK or MSFJ (as applicable) for credit ratings opinions and services rendered by it fees ranging from JPY125,000 to approximately JPY550,000,000.

MJKK and MSFJ also maintain policies and procedures to address Japanese regulatory requirements.

REPORT NUMBER

1305737

Contacts

Gerson Morgenstern +49.69.70730.796

Associate Analyst

gerson.morgenstern@moodys.com

CLIENT SERVICES

 Americas
 1-212-553-1653

 Asia Pacific
 852-3551-3077

 Japan
 81-3-5408-4100

 EMEA
 44-20-7772-5454



13